



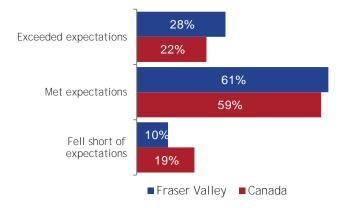
CUSC-CCREU 2018 Survey of Graduating Students: Quick Facts

CUSC-CCREU is Canada's longest standing and foremost provider of undergraduate student satisfaction and experience surveys. Since CUSC's inception in 1994, universities across Canada have jointly implemented surveys of their undergraduate students to be able to better understand and serve their students.

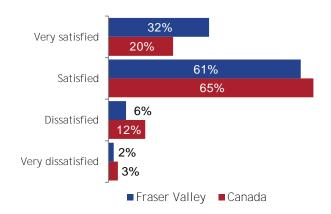
The 2018 survey of graduating students was distributed to 50,710 students, resulting in feedback from 14,760 students across Canada from 32 institutions.

		Sample	Completed surveys	Response rate
	!	1,024	179	17.5%
!				
Canada		50,710	14,760	29.1%

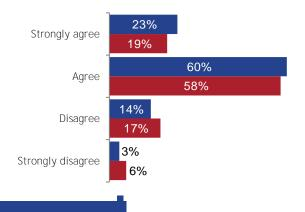
1. Meeting expectations



2. Satisfaction with overall quality of education



3. Feel as if I belong at this university



4. Satisfaction with decision to attend this university

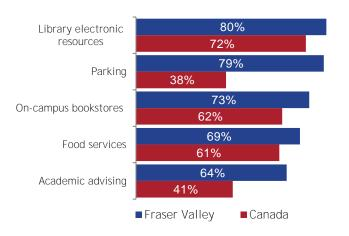
■ Fraser Valley ■ Canada



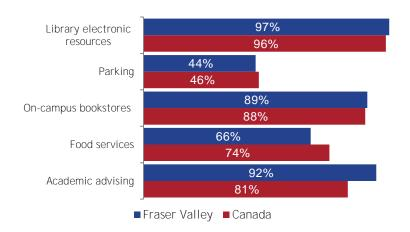


10. Services and facilities

Top 5 most used facilities or services.




Those who rated satisfied or very satisfied (on a four-point scale).

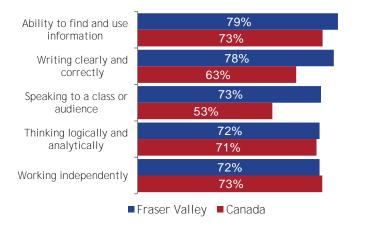


11. Growth and development

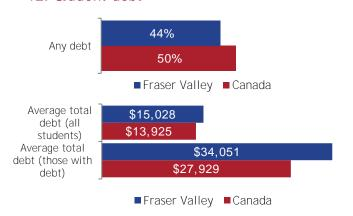
Top 5 most important areas.



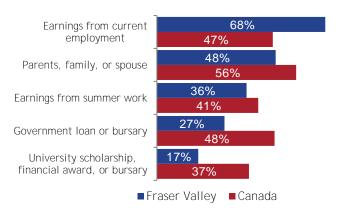
Those who rated much or very much (on a four-point scale).



12. Student debt



13. Top sources of financing for current year







14. Debt impact on future education	15. Education plans next five years
16. Receive good value for money	17. Post-graduation employment
18. Concern shown to me as an individual	Recommend university to others